

FIG. 1 COMPLETE TETRAHEDRAL-ANVIL HIGH PRESSURE,
HIGH TEMPERATURE X-RAY DIFFRACTION APPARATUS



FIG. 2 TETRAHEDRAL-ANVIL PRESS (VIEW I




FIG. 3 TETRAHEDRAL-ANVIL PRESS (VIEW 2)



FIG. 4 COUNTER AND SLIT SYSTEM DETAIL




FIG. 5 X-RAY TUBE AND GEARED CARRIAGE DETAIL



FIG. 6 SCANNING TRACK DETAIL

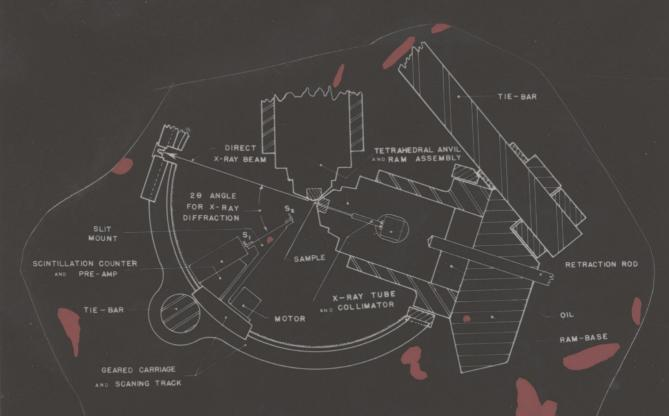


FIG 7 RELATIONSHIP OF X-RAY GEOMETRY TO TETRAHEDRAL -ANVIL PRESS GEOMETRY

